Caution

- Please pay attention that the password can be changed by someone who call at the common gate.
- In this case, please cut off the phone when the beep tone sounds at handset. 2 Take care not to expose the password.
- 3 All functions of the KLP-1000 can be stoped by pushing "#" button.
- 4 If the melody of KDP-205 sounds and communicate continually to KLP-1000 at the common gate, please let the handset of KDP-205 be lightly on position
- **5** Do not push the hook switch in holding a handset to your ear.

Warranty



To receive after service, have the following ready when you contact our branches

- Name of the product 2. Model number of the product
- 3. The area of problem
- 4. Phone number and address at which you can be contacted.

Warranty Card

PRODUCT	
MODEL	
DATE PURCHASED	
WARRANTY PERIOD	
AGENCY	
AGENCY ADDRESS	

• KOCOM Warranties the original purchaser of this product as follows.

1) This product is produced under strict quality control and inspection procedures.

- 2) If this product breaks down during proper use as a result of product defect, KOCOM will repair it within one year from date of purchase free of charge.
- 3) The following cases will be subject to charge, even during warranty period:
- a. Breakdown during transport, or through careless treatment, by consumer.
- b. Breakdown cause by unauthorized repair, or system modification.
- c. Breakdown caused by natural disaster or power disorder.

KOCOM CO.,LTD.

http://www.kocom.com

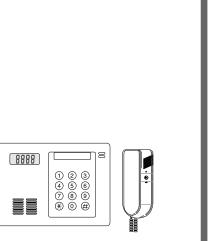
KLP1000 04.07

6. Function(KLP-1000, KDP-205)				
■ KLP-1000				
1 Family numbers display(four numbers)				
2 Back tone				
3-5 seconds later after pushing family number, it sounds back KLP-1000.	k tone at the speaker of			
Communication between KLP-1000 and KDP-205				
After call to KDP-205 at KLP-1000, you can talk over with othe	ers by KDP-205.To call to			
KLP-1000at KDP-205, push the door key button in KDP-205 a	after picking up the			
handset, Then melody sound is occurred at KLP-1000 and KI	DP-205, After stopping			
melody, it begins communication between KLP-1000 and KDI	P-205			
KLP-1000 lighting				
By lighting function of KLP-1000, it's possible to find number	rs at KLP-1000.			
5 Common gate open at outside by using password				
You can open the common gate by putting registered passwo	ord.			
6 Cancel call signal				
If you' re going to cancel call signal, please push " $ st $ " butto	on while back tone melody			
sounds. In that case, back tone melody sound stops and fami	ily number would be			
disappeared on LED display.				

KOCOM

BUS TYPE - DIGITAL MULTIPLE DOORPHONE (KLP-1000 & KDP-205)





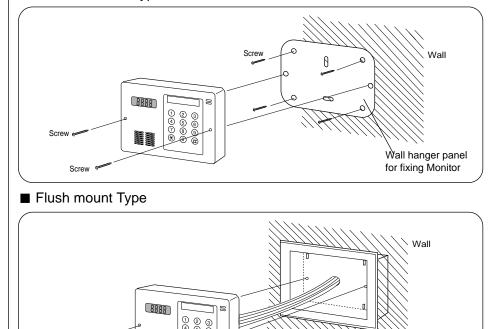
Contents

- 1. Special Features -----1
- 2. Precautions for Operation -- 1
- 3. Components -----1
- 4. DIP S/W Setting-----2
- 5. How to operate ----- 3
- 6. Function ----- 5
- 7. Specifications ----- 6
- 8. Installation ----- 6 Warranty
- Warranty Card

7. Specifi	cations				
LOBBY PHONE (KLP-1000)	Power source Power consumption Call signal sound Wiring Transmission type Line assignment	BLACK GND BLACK LINE(-)		:0.3W	DC15V(OUTPUT) LINE (+) Door Lock Door Lock SIG
INDOOR- STATION (KDP-205)	Power source Power consumption Call signal sound	Supplied from KLP-1000 Max. :0.2W, Stand by : 0W Melody			

8. Installation

■ Surface mount Type



6

Flush monut Box

Screv

7 Common gate open

In case that push the door key button on KDP-205 while taking over, KLP-1000 perceive the signal and open the common gate.

■ KDP-205

Communication between KLP-1000 and KDP-205 If you call to KDP-205 at KLP-1000, the melody sound is occurred at KDP-205. When you pick up the handset of KDP-205, lamp is power on and stop the melody sound. And then, it begins communication between KLP-1000 and KDP-205.

Also, you can call to KLP-1000 at KDP-205 with using door key in KDP-205

2 Common gate open

In case that push the door key button on KDP-205 while taking over, KLP-1000 perceive the signal and open the common gate.



1. Special Features

KLP-1000

- 3 wires easy installation
- It can be distinguished in night without any extra lighting
- Up to 585 families available maximum range 39 floor ~ 15 family per floor
- Open the common gate at the outside by password
- Additional KLP-1000 can be extended in parallel

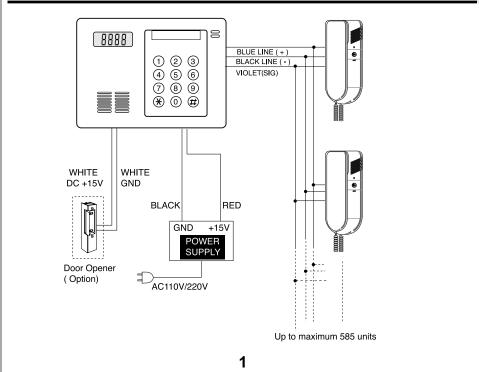
■ KDP-205

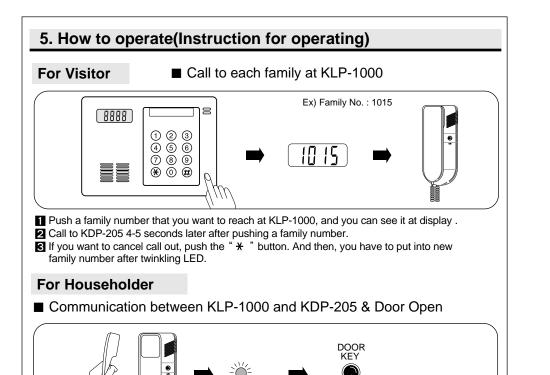
Integration of communication line and door opener line
 Unnecessary extra power source

2. Precautions for Operation

- Please check LINE+,LINE -,SIG line before wiring installation
- between KLP-1000 and KDP-205.
 In case that cancel call signal at KLP-1000, you have to push cancel button after twinkling LED.
- In case the total unit number is over 250 pcs, additional power supply is necessary to be installed.

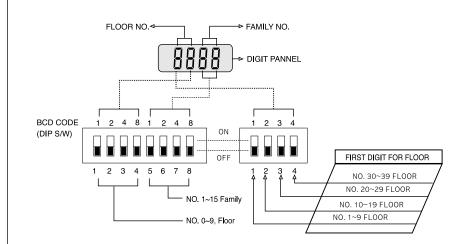
3. Components





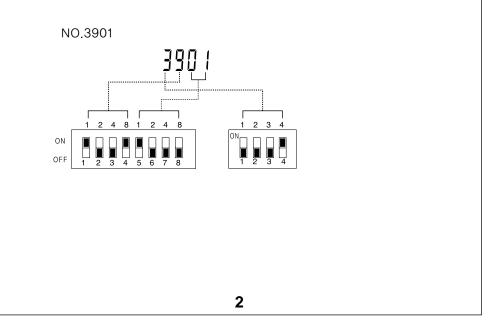
4. DIP S/W Setting

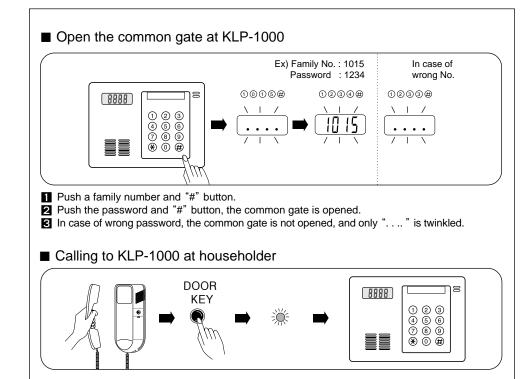
■ KDP-205 DIP S/W INSTRUCTION(MAX: NO.15~NO.39 FLOOR)



■ FLOOR AND FAMILY S/W INSITITUTION

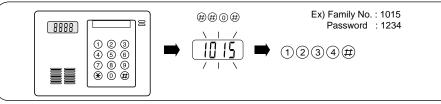
EX) NO.39 FLOOR & NO.1 FAMILY (DIGIT PANNEL 3901) DIP S/W SETTING INSTRUCTION







- 1 Please keep in mind polarity when install wiring.
- If you call to KDP-205 at KLP-1000, the melody sound is occurred at KDP-205.
- S When you pick up the handset of KDP-205, lamp is power on and stop the melody sound. And then, it begins communication between KLP-1000 and KDP-205.
- If you push the door key button when communicate between KLP-1000 and KDP-205, the common gate will be opened.
- Registration of password at KLP-1000

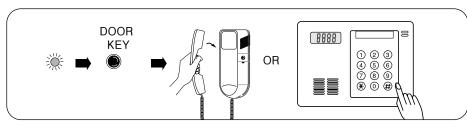


- Communicate with KDP-205 at KLP-1000.
- 2 Push the "##0#", and the display of KLP-1000 is twinkled.
- S Push the password as four numbers after 5 seconds when display twinkle stops,
 - and push "#" button.(Within 5 seconds)
- Stop communication between KLP-1000 and KDP-205.

3

- You can call to KLP-1000 at KDP-205. In first, you pick up the handset of KDP-205 and push the door key button in KDP-205.
- 2 The melody sound is simultaneously occurred at KLP-1000 and KDP-205, and the lamp in KDP-205 is power on.
- After about 3~4seconds, the melody sound is stopped. And able to communicate between KLP-1000 and KDP-205 The KLP-1000 display pannel during communication.

■ Door open calling to KLP-1000 at householder



- If You push Door key button when communicate with KLP-1000 at KDP-205, the common gate will be opened
- If You want to stop communication between KLP-1000 and KDP-205, hang up the handset in KDP-205 or push the " * " button in KLP-1000.
- If You call to KLP-1000 again, wait for about 5seconds when stopping communication

4